

PDS-243-2



# **CTF-QUAD**

# **FEATURES**

- + Quadrax form factor embedded fiber optic transmitters and receivers
- + Replace any quadrax pin in receptacle and configure with media conversion copper to fiber and fiber to copper
- + Utilizes standard quadrax receptacle connectors and inserts

# FIBER INTERFACE

- + Industry standard 1.25mm fiber optic ferrules (LC & ARINC-801)
- + Plug/socket side utilizes quadrax socket to ARINC-801 pin adapter for system fiber connection

# **COPPER INTERFACE**

- + Speed support from DC to 10 Gbps in both transmitter and receiver
- + PCB lead connection to customer circuit board or PCB lead connection to flex with nano

# **RUGGEDIZATION**

- + Industry standard rugged transmitters and receivers -40°C to +85°C
- + Components epoxy sealed in place
- + Refer to page 3 for additional details


# **OVERVIEW**

Amphenol Aerospace adds CTF-QUAD to the CTF (Copper to Fiber) Media Converter Product Family. This product line utilizes standard quadrax receptacle connectors and inserts.

The CTF-QUAD product line is fiber to copper and copper to fiber media conversion in quadrax form factor pins for standard D38999 quadrax insert arrangements.









# CONTACT US:

Jared Sibrava

E-mail: jsibrava@amphenol-aao.com

Phone: 607-643-1845

PDS-243-2

# How to Order

Ordering procedure is shown below using part number CTF-5Q90A1-04TN

1.	2.	3.	4.	5.	6.	7.	8.	9.
Connector Type	Material	Quadrax Contact	Finish	Shell Style	Shell Size- Insert Arrangement	Mode	Device Type	Rotation
CTF	5	Q	Z	0	A1	04	Т	N

#### Step 1. Connector Type

	Designates
CTF	Copper to Fiber Product Family

#### Step 2. Select a Material

	Designates		
5	Aluminum Shell		
6	Composite Shell		
8	Stainless Steel Shell		

Step 3. Quadrax Contact

	Designates	
Q	Quadrax Size 8 Contact Active Device	

#### Step 4. Select a Finish

	Designates		
Т	Aluminum Durmalon		
Z	Aluminum Black Zinc Nickel		
F	Aluminum Electroless Nickel		
М	Composite Electroless Nickel		
W	Aluminum OD Cad		
J	Composite OD Cad		
L	Stainless Steel Electrodeposited Nickel		
Y	Stainless Steel Passivated*		

\*environmental only-not hermetic Note: There is not a Mil-Spec finish for environmental passivated steelonly hermetic, hence the asterisk.

# Step 5. Select a Shell Style

	Designates
0	Wall Mount
N	Wall Mount w/ Clinch Nuts
7	Jam Nut

Note: All with Stand-off

# Step 6. Select a Shell Size-

oort /agoo				
	Designates			
A1	9-5			
E2	17-52			
F4	21-75			
Н6	23-6			
J8	25-8			

#### Step 7. Select a Mode

	Designates		
04	4 Gb/s multimode		
08	8 Gb/s multimode		
10	10 Gb/s multimode		

#### Step 8. Device Type

	Designates
Т	Transmit
R	Receive
Х	Transceiver

#### Step 9. Select a Rotation

	Designates
N	Normal
Α	
В	
С	
D	
E	

# **CTF-QUAD Mating Plug**

Ordering procedure is shown below using part number CTF-5P96A1-000N (kit w/ connector and appropriate number of A801 cavity adapters)

1.	2.	3.	4.	5.	6.		7.
Connector Type	Material	Quadrax Contact	Finish	Shell Style	Shell Size- Insert Arrangement		Rotation
CTF	5	Р	Z	6	A1	000	N

## Step 1. Connector Type

	Designates	
CTF	Copper to Fiber Product Family	

#### Step 2. Select a Material

Designates
Aluminum Shell
Composite Shell
Stainless Steel Shell

## Step 3. Quadrax Contact

	Designates	
Р	Quadrax Size 8 Contact Adapter for ARINC 801 Contact	

# Step 4. Select a Finish

Note: See Finish Key above

## Step 5. Select a Shell Style

		Designates
	6	Straight Plug
Note: No Stand-off, accessory		

threads

# Step 6. Select a Shell Size-

# Insert Arrangement

	Designates
A1	9-5
E2	17-52
F4	21-75
H6	23-6
J8	25-8

Step 7. Select a Rotation

CONTACT US:

Jared Sibrava

E-mail: jsibrava@amphenol-aao.com

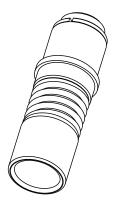
Phone: 607-643-1845

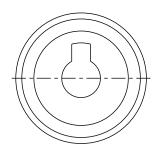


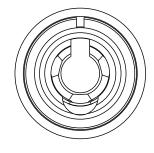
PDS-243-2

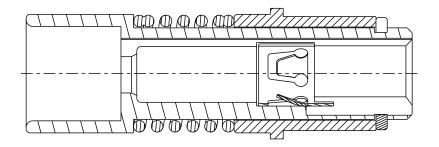
# ARINC-801 Size 8 Socket Adapter

Quadrax ARINC-801 Fiber Adapter part number – CF-198201-000 Multi-mode ARINC-801 Termini for the Adapter - CF-198148-1128









CONTACT US:

Jared Sibrava E-mail: jsibrava@amphenol-aao.com

Phone: 607-643-1845

# AMPHENOL INTEGRATED ELECTRONIC PRODUCTS RUGGEDIZATION DESIGN



PDS-243-2

#### Overview

Amphenol integrated electronic products are designed and manufactured to our Ruggedization guidelines listed below. These guidelines ensure years of reliable operation in harsh environment applications where extreme operating temperatures, shock, vibration and corrosive atmospheres are regularly experienced

## **Temperature**

- Operating Temperature Thermal Cycles between -40°C and 85°C while device is operating
- Temperature is measured at chassis housing or card edge
- Storage Temperature Thermal Cycles between -55°C and 125°C

# Humidity

- Operating Humidity Humidity cycle between 0-100% non-condensing humidity while device is operating
- Storage Humidity Humidity cycle between 0-100% condensing humidity

## Sealing

Sealing can be optionally provided at the MIL-DTL-38999 interface with up to 10-5 cc/sec performance

# Fluids Susceptibility

• MIL-DTL-38999 receptacle interface per EIA-364-10E

#### Vibration & Shock

- Sine Vibration 10 g Peak, 5-2,000Hz
- -Based on a sine sweep duration of 10 minutes per axis in each of three mutually perpendicular axes. May be displacement limited from 5 to 44 Hz, depending on specific test.
  - Random Vibration 0.005@5Hz, 0.1@15Hz, 0.1@2,000Hz
    - -60 minutes per axis, in each of three mutually perpendicular axes.
  - 40 G Peak Shock Cycle
    - -Three hits in each axis, both directions, ½ sine and terminal-peak saw tooth, Total 36 hits.

## Altitude

• -1,500 to 60,000 ft Altitude Testing w/ Rapid Depressurization

#### Electromagnetic Compatibility

• Designed to comply with MIL-STD-461E

## **Printed Circuit Board Assemblies**

- Conformal Coat
- -Amphenol performs Conformal Coating to both sides of printed circuit board assemblies using HUMISEAL IB31 in accordance with IPC-610, Class 3.
  - Printed Circuit Board Rigidity
    - -Amphenol printed circuit boards are fabricated in accordance with IPC-6012, Class 3.
  - Printed Circuit Board Fabrication
    - -Amphenol printed circuit boards acceptance criteria is in accordance with IPC-610, Class 3.

# Reliability Predictions (MTBF)

Amphenol can perform Mean Time Between Failure (MTBF) reliability analysis in full compliance with MIL-HDBK-217F-1 Parts Count Prediction and MIL-HDBK-217F-1 Parts Stress Analysis Prediction. We can also perform reliability analyses in full compliance of ANSI/VITA 51.1 if it is required or preferred over the later method.

# CONTACT US:

Jared Sibrava

E-mail: jsibrava@amphenol-aao.com

Phone: 607-643-1845

Notice: Specifications are subject to change without notice. Contact your nearest Amphenol Corporation Sales Office for the latest specifications. All statements, information and data given herein are believed to be accurate and reliable but are presented without guarantee, warranty, or responsibility of any kind, expressed or implied. Statements or suggestions concerning possible use of our products are made without representation or warranty that any such use is free of patent infringement and are not recommendations to infringe any patent. The user should assume that all safety measures are indicated or that other measures may not be required. Specifications are typical and may not apply to all connectors.